

Clínica Universidad de Navarra Case Report: Antitumor Activity of

Entrectinib in a primary central neurocytoma: Supporting a new drug application

M. GIRALDEZ, L. VALDEOLMILLOS, E. MATEO, C. GARCIA PASTOR, M.E. RODRIGUEZ-RUIZ

BACKGROUND

Entrectinib is an oral, CNS-active, potent inhibitor of tyrosine approved for use in patients with ROS1-positive nonsmall cell lung cancer and NTRK gene fusion-positive solid tumors.

AIM AND OBJETIVES

To asses the safety and efficacy of entrectinib in Patient with recurrent central neurocytoma

MATERIAL AND METHODS

- Case report
- Observational study of clinical case

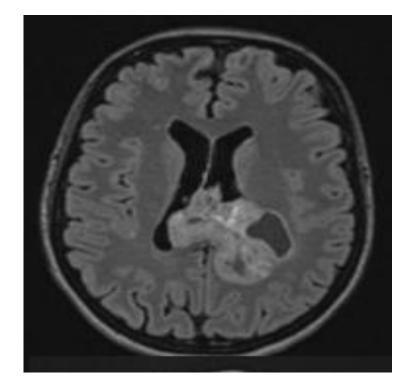
Data collection: Diagnostic and follow-up tests and therapy were obtained by the review of medical records.

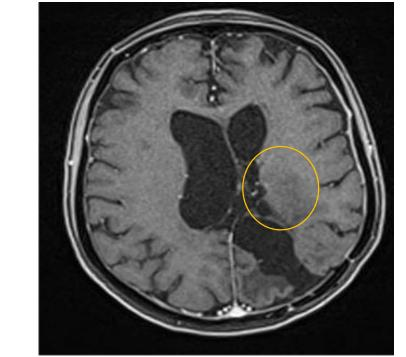
CONCLUSION AND RELEVANCE

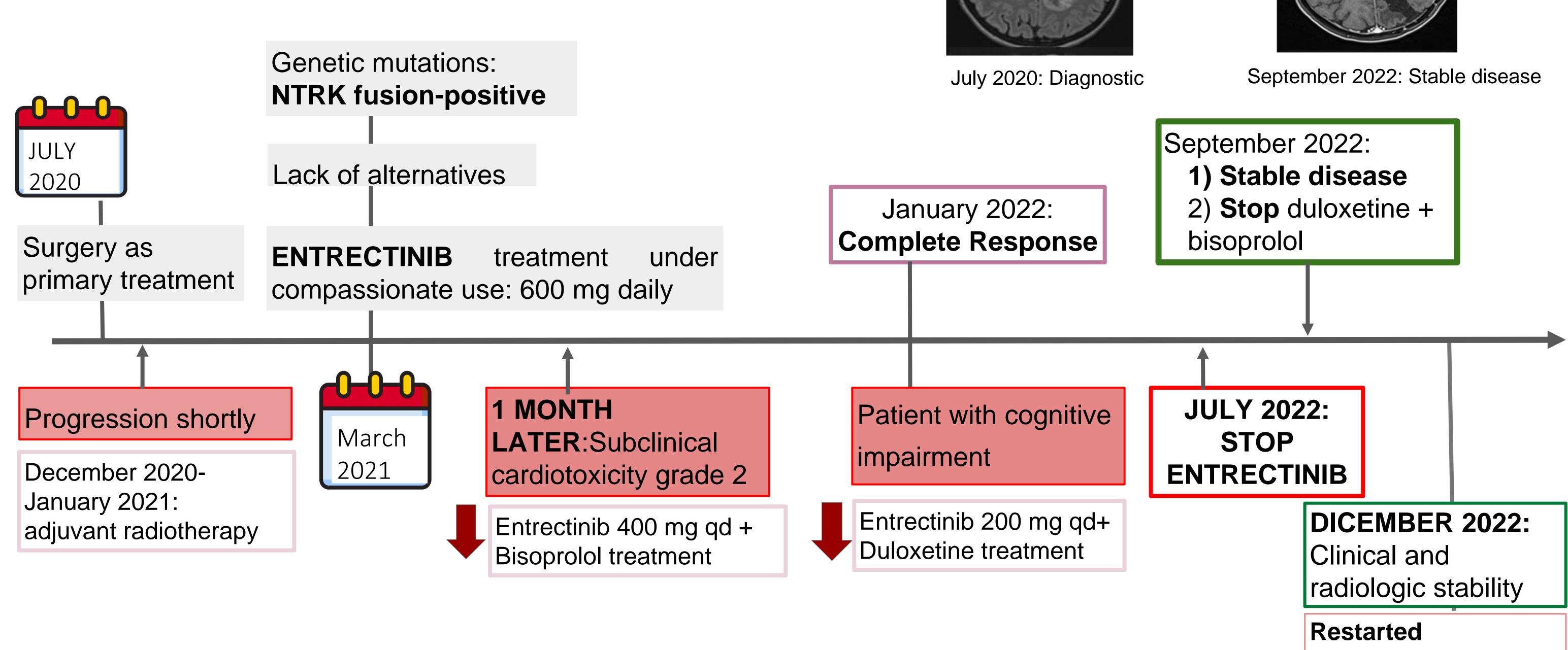
- ✓ Efficay evaluation: magnetic resonance imaging
- ✓ Entrectinib safety:
 - □ Cardiac stress magnetic resonance imaging (MRI) with adenosine: Subclinical cardiotoxicity.
 - □ Neurologist and Psychiatry evaluation: psycotic episodes and organic mental disorder.

RESULTS

A 47-year-old female patient, no relevant medical history. Brain MRI diagnostic of ependymoma







- Entrectinib has shown to be active against those gene fusions in a primary CNS disease.
- Entrectinib is still associated with severe adverse events that require mandatory pharmacovigilance in our pharmacist daily practice.



Entrectinib 200 mg/ qd